

# Sub-Projects Progress Technical Unit-IDLG Date: Feb 25, 2021

#### CITIZENS' CHARTER

**National Priority Programme** 

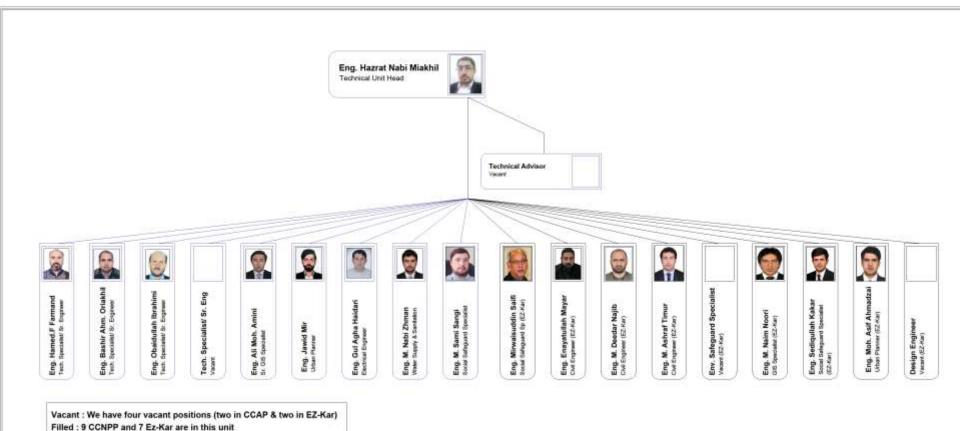
#### Outline



- Unit Organogram
- Sub-Projects Updates CDCs/GAs
- Completed Projects Analysis
- TPMA Deviations
- Key Achievement
- Challenges/Recommendation
- Next 06 month plan
- Photos

### **Unit Organogram**





#### CDCs SPs Updates As Per Sector







Park & Recreation area 9 SP



Power Supply Extension 55 SP



Road/Street Upgrading and Drainage 834 SP



Water Supply and Sanitation 45 SP



**Grand Total 943SP** 

City	Park & Recreation Area	Power Supply		Water Supply and Sanitation
Herat		38	194	31
Jalalabad	9	3	193	3
Kandahar		13	298	7
Mazari Sharif		1	149	4
Grand Total	9	55	834	45



#### GAs SPs Updates As Per Sector

2/2





Park & Recreation area 6 SP



Power Supply Extension 28 SP



Road/Street Upgrading and Drainage 157 SP



Water Supply and Sanitation 17 SP

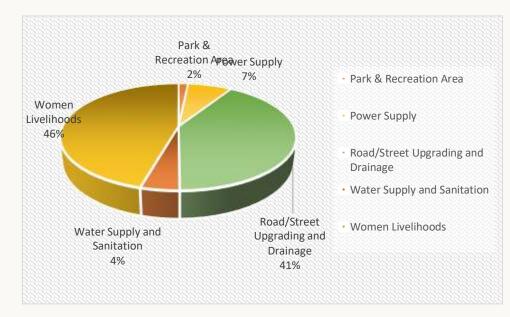


Women Livelihoods 175 SP



**Grand Total 383SP** 

City	Park & Recreation Area		Road/Street Upgrading and Drainage	Water Supply and Sanitation	Women Livelihoods
Herat	1	14	40	8	40
Jalalabad	4	13	35	1	43
Kandahar		1	53	8	62
Mazari Sharif	1		29		30
<b>Grand Total</b>	6	28	157	17	175





### Sub-Projects Updates



- □ 1<sup>st</sup> installments for all 850 CDCs disbursed
- 2<sup>nd</sup> installments CDCs, requested 849 and disbursed 840
- 1st installments GAs 175 requested and disbursed
- 2<sup>nd</sup> installments GAs 162 requested but 153 disbursed
- 3<sup>rd</sup> installments GAs 147 requested but 132 disbursed
- CDCs Completed Sub-projects and SFSR 841 (139 in this quarter)
- GAs Completed Sub-projects and SFSR 161 (106 in this quarter)
- □ Projects in progress 102 CDC ( 16≤50%, 71≥75%, 15=100%)
- □ 222 GAs (29≤50%, 75% ≥163≥50%, 30≥80%)

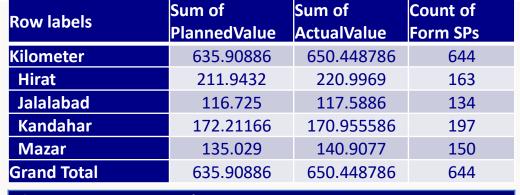


## **Completed Projects Analysis Street Upgrading**





In 644 SP, 2.3% increase in the planned value is occurred





the main reason in the cost deference is thickness of the concrete layer and implementation various section of concrete side ditch

City	Grant+Comm=Pl anned	Grant+Comm= Actual	Per Km cost=Planne d	Per Km cost=Actual USD(1USD=78 AFN)
Hirat	947902065	915986793	58104.60892	53942.16834
Jalalabad	779944638	780284701	85665.36929	85073.29803
Kandahar	978864843	978304158	79179.88441	79600.05721
Mazar	939063615	926217986	89160.67745	84272.11262



Drainage: shows 3.8% increment in the planned value

Row Labels	Sum of PlannedValue	Sum of ActualValue	Count of Form SPs
Length Meter	1033562.8	1073040.02	676
Hirat	212971.8	221006.8	142
Jalalabad	117958.2	114006.26	126
Kandahar	447271.8	448533.76	262
Mazar	255361	289493.2	146
Grand Total	1033562.8	1073040.02	676



### **Power Supply**





11% decrease in the planned value. This variance is also occurred based on site condition and best possible alignment in the field

Row Labels	Sum of PlannedValue	Sum of ActualValue	Count of Form SPs
Kilometer	217.546	213.953	40
Hirat	159.746	157.44	28
Jalalabad	4	3.573	1
Kandahar	49.8	47.54	10
Mazar	4	5.4	1
<b>Grand Total</b>	217.546	213.953	40

City	Grant+Co mm=Plan ned	Grant+Com m=Actual	Per KM Cost Planned=US D	Per Km Cost Actual=U SD
Hirat	44083238	35690130	11477.1585 4	8240.271 021
Kandahar	10615333	10530064	11341.1677 4	12000.07 293
Mazar	4690000	4690000	15032.0512 8	11134.85 28





### Water Supply

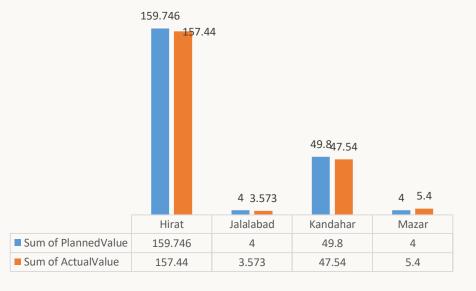




shows 4% increment in the actual value

Row Labels	Sum of PlannedValue	Sum of ActualValue	Count of Form SPs
Kilometer	80.762	84.475	35
Hirat	58.256	61.906	30
Kandahar	12.45	12.827	2
Mazar	10.056	9.742	3
<b>Grand Total</b>	80.762	84.475	35

City	Grant+co mm=Plan ned	Grant+co mm=Act ual	Per Km cost=Plann ed	Per Km cost (KM)=Actual
Hirat	3840915 6	3790945 9	8452.7787 17	7850.914372
Jalalabad	#REF!	#REF!	#REF!	#REF!
Kandahar	9514533	8570796	9797.6861 29	8566.461371
Mazar	8753820	8532159	11160.348 2	11228.357

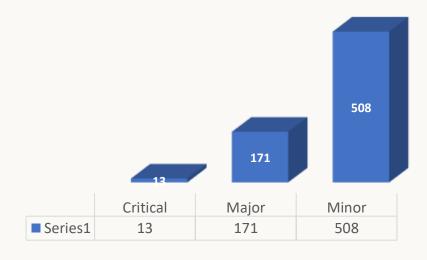




### **TPMA Deviations Update**



Row Labels	Acknowled ged	Fully Rectified	Non- rectifiable	Not read	Partially Rectified	Pending Ministry Action	Pending review	Rectificatio n in progress	Rectificatio n not resolved	Grand Total
Herat	5	76		3	2		1	7	1	95
Jalalabad	8	169	16	4	2	19		4	1	223
Kandahar		171	14	3	2		4			194
Mazar-E-Sharif		99	1		1					101
Mazari Sharif		76			2		1			79
<b>Grand Total</b>	13	591	31	10	9	19	6	11	2	692



Row Labels	Critical	Major	Minor	<b>Grand Total</b>
Herat	4	12	79	95
Jalalabad	6	83	134	223
Kandahar	1	50	143	194
Mazar-E-Sharif	1	15	85	101
Mazari Sharif	1	11	67	79
Grand Total	13	171	508	692

### **Key Achievements**



- All the action points from last ISM is addressed
- Technical Training material is prepared
- Handover of subprojects in the progress
- □ Field Mission to all provinces conducted(PIU=21, PMU= 2156)
- Bare-Feet Engineering Guideline is prepared and distributed to all provinces.
- ESS booklet Distributed to all provinces
- All TPMA deviations are properly addressed and rectified
- Engineering equipment distributed to all provinces.
- Quality control checklist prepared and distributed to all PMUs.
- JLBD park issue solved



### **Conti-Achievement**



#### **ESS:**

- Jalalabad park project SCAP implementation report is finalized.
- Based on last ISM action point Land data sheet is shared with WB.
- Based on last ISM action point social risk assessment report is finalized.
- ESMF for both 2<sup>nd</sup> additional financing and REACH is updated and uploaded in the website
- ESS awareness brochure is shared with communities and relevant offices at provincial level.
- Participated in virtual ESS trainings which were conducted by world bank.
- Finalization of Stakeholder engagement plan(SEP) for reach program in coordination with MRRD, KM and WB.
- 60 ESS field visits at field, and 22 Sub-comittees and 211 CDCs members trained



### Conti-Achievement



#### GIS:

- Provided Training material for all GIS focal points about How to Digitize Geo-Tagged photos.
- Conducted Training for recruited FPs-2<sup>nd</sup> AF-18th of January.
- Prepared Coding system to all projects to distinguish activities for reporting.
- Finalized Mapping of 850 CDCs and 174 Gozars established by CCAP phase one in 4 cities.
- Conducted mission to provinces to identify potential overlapping.
- Prepared training material for upcoming training to kick-off 2<sup>nd</sup>
   AF.

#### Conti.

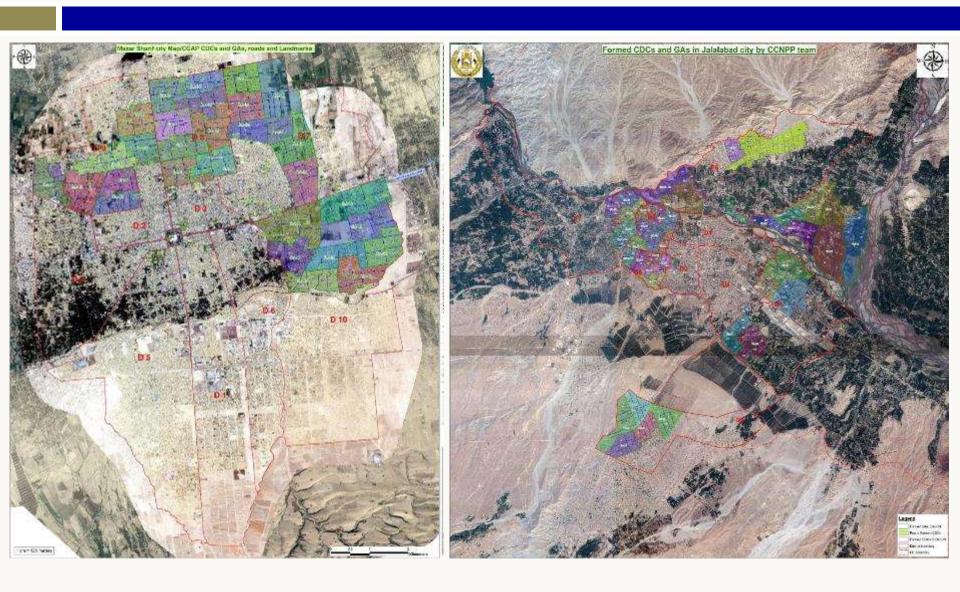


- Presented Training to REACH FPs regarding demarcation.
- Arrange High quality maps of cities covered by REACH with distinction of its layers in PDF format as Trainees requested.
- Guidance of KMDP team for the REACH Demarcation procedures as they requested.
- Collection list of CDCs established within Bazarak city by MRRD under CASA 1000 program and shared to FP for the REACH purposes.
- Support and technical guidance of REACH FPs for the REACH purposes.
- Meeting with MRRD team about disaggregation of urban and rural areas within the cities under coverage REACH programs.

Jalalabad city coding rules for EZ-Kar and Peace					
Program	GA_ID	CDC_ID	Coding of CDCs		
CCAP	08-0801-GI0807	08-0801-10159	from 10001 to 10200		
Peace	08-0801-GP0808	08-0801-P0201	from P0201 to P0275		
F7-KAR	08-0801-GF0809	08-0801-F0276	from F0276 to F0615		

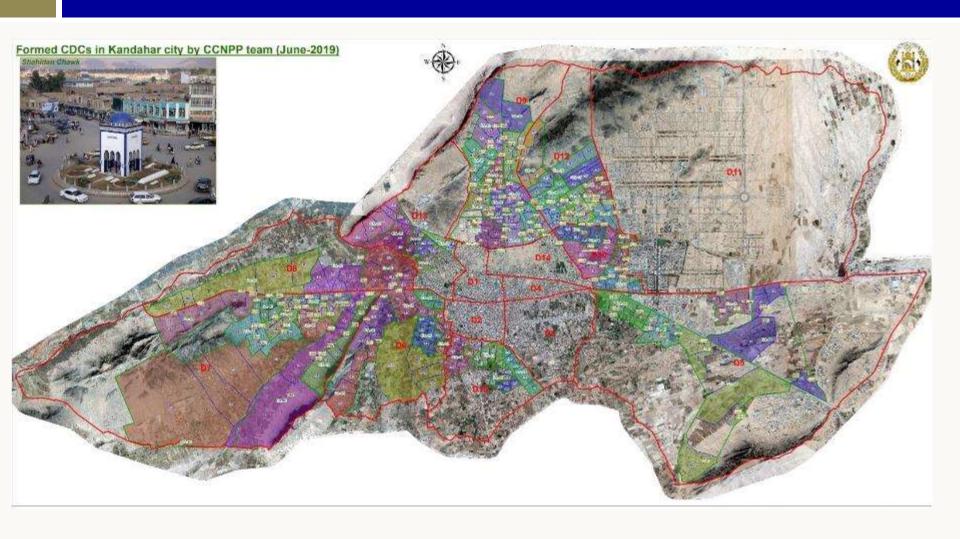
### Major achievements and analysis of GIS





### Major achievements and analysis of GIS







### Challenges/Recommendation



- □ 11 water supply projects in Herat will be connected through C3-CIP.
- Delay in the installments disbursements affected projects progress
- □ CDCs two Installments, 2<sup>nd</sup> will be requested when utilized 50% of the 1<sup>st</sup> inst.
- GAs, recommendation is two installments. Currently have 03
- Community Procurement threshold, NCB is not recommended
- CCNPP grant transferred to Covid-19 and slow down projects physical progress
- MOU with Water Supply: 25AFN/Cum and 6200AFN/water meter is not affordable by Communities
- □ No MOU with Power Supply yet
- Joint Projects threshold now 300,000USD. Recommending 550,000 USD(5CDCs+1GA)
- We are recommending abroad CDD training for Engineers
- OXFAM withdrawal and FGA is nor more partner with IDLG is another challenge.
- High turnover in FPs staff affected project work/progress
- No specific ESS permanent employee in the provincial level



### Next 06 months plan



- Conducting training for all PMUs, FPs
- Review and approval of CDCs/GAs subprojects SFSR
- Review and approval of expenditure reports, 25%, 50%, 75% and 100%
- □ Launch the 2<sup>nd</sup> AF and Peace
- Field mission to all cities
- Handover of subprojects to relevant department for further O&M
- Rectification of TPMA reported deviations
- Distribution of ESS booklet
- Demarcation of CDCs/GAs boundaries
- Fill the vacant positions

### Jalalabad Communities Project










code: 08-0801-10132



### HRT Street/Lightining









### **Knd Communities Projects**











### Thank you!